



BCM School A Senior Secondary School Affiliated to CBSE, New Delhi Holidays' Home Work

CLASS-II

The unforgettable experiences becomes more lovely and amazing during this summer vacations...... feeling of lips when come in contact with the first spoon of favourite flavor ice cream Cool breeze touching the sun dried skin during summer nights Blooming of first ever bud in your Newly planted rose Awaiting beloved people after an year To meet again.

DEAR PARENTS

Holidays are time when we can connect with child in many ways. As you are your child's first teacher, you can encourage your child's love for learning by participating in many activities at home. Working together will help your child build confidence, learn to reason and develop skills necessary for his/her education.

- Play indoor games with your child.
- Let your child help around house doing small jobs like dusting, cleaning the tables, filling water bottles, watering plants etc.
- Encourage them to spend time with grandparents.
- Communication will play pivotal role in grooming the overall personality of the children. Converse with your child preferably in English.
- The child will be assessed for the neat handwriting, presentation, creativity and submission of the work on time.
- Parents can be facilitator at home but the work should be done independently by the child in his/her own handwriting.
- Take them out to the park to play. Watch their favorite movies together. Take them for an outing on lunch or dinner once a week so that the child also feels that it is funtime. Click pictures of these moments and make a digital collage of your memories and share it with your class incharge on whatsapp.

English

PICTURE COMPREHENSION

Look at the picture and fill the given blanks. (Use help box)



1. This is a picture of ______ season.

2. There is _____ all around.

3. Many ______ are there. They are enjoying ______ .

- 4. They all are wearing _____ clothes.
- 5. One boy is making big ______.
- 6. Two children are making ______.
- 7. There are two _____ in the picture.

8. All the children have covered their heads with ______.

TRUE / FALSE

- 1. There are many birds also. ()
- 2. Some children are enjoying eatables. (

Help Box snowfall, jackets, winter, snowman, earmuffs, sledding, children, snowball fight, pine trees, skiing, snowball, caps

)

• Take printout on A4 size sheet and do it.

READING TIME!!

"Reading enhances our language skills and develops fluency, allowing us to express our thoughts and ideas better. Books quench our thirst for knowledge."



On this note, read at least **one story** from the list given below:

- 1. King Midas and the Golden Touch
- 2. The Town Mouse and The Country Mouse
- 3. The Three Little Pigs
- 4. Little Red Riding Hood
 - Write the title and the moral of your favourite story beautifully on A4 size sheet.
 - Who was your favourite character from the story? Make a puppet of your favourite character from the story.
 - Make flash cards of 2 Nouns and 2 Verbs (size 3"*5") from your favourite story
 - Students will narrate their favourite story in class.

*Seven habits of happy kids

Mention seven habits that make you happy and you pat on your back.

For example – I help my mother/father in keeping things at proper place.

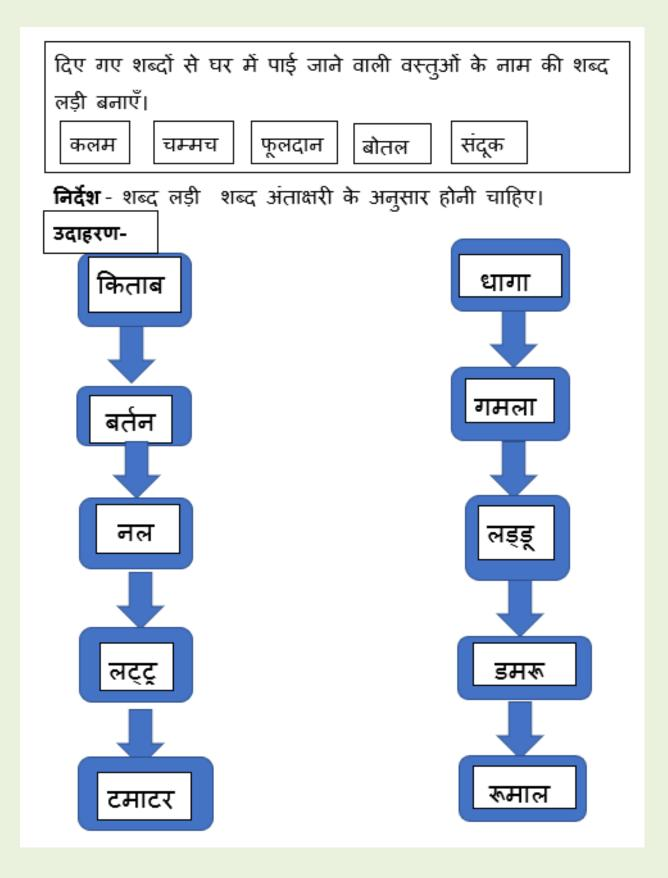
Write any seven habits in cursive writing with proper formation of letters in a 3 in 1 notebook. Write one habit on each page by repeating same sentence for calligraphy.

विषय - हिंदी

छाते में निर्देशानुसार रंग भरें पैर में लगने वाली र मात्रा के शब्द- लाल रंग
ऋ मात्रा के शब्द -पीला रंग
रेफ मात्रा के शब्द -नीला रंग



- अपने मनपसंद खिलौने का चित्र बनाकर उसमें रंग भरो तथा उस खिलौने के बारे में पाँच पंक्तियाँ लिखो।
- 3. अपने माता जी की घर के कार्य में मदद करवाते हुए चित्र खींचकर चिपकाएँ तथा उन सभी कार्यों के बारे में लिखें जिनमें आप अपनी माता जी की मदद करते हैं।




Mathematics

Take the printout and do it.

Solve the following grid by using given mathematical operations:

7	-	1	Π		+		Π	9
-		+		-		+		-
	+	2	Π	4	-		Π	З
Ш		Ш		Ш		Ш		Ш
5	-		=	2	+		=	
+		-		+		+		-
4	+		Π		-	2	Ш	4
Π		Ш		Π		Π		Π
	-	1	Π		-	6	=	

2. Count and write the numbers of different geometrical shapes.



Colour this picture by using following instructions:

5

4

Colour O - Yellow, D -Blue , Brown , A - Green

Each number in the number track is made by adding the previous 2 numbers.


Example

9 13 22



- The third number is made by adding the first 2 numbers 5+4=9
- The fourth number is made by adding the 2nd and 3rd numbers: 4+9=13

Find and fill in the missing numbers in these number tracks.



Subject-EVS

1. Create a 10-page flipbook showing pictures of USEFUL ANIMALS.



How it can be made:

You can take an old spiral desk calendar and paste coloured papers on all pages. Paste picture of a useful animal on each page and write its name with stencil. Below it, write its use in a sentence.

- 2. Create your FAMILY TREE by pasting printed/clicked photographs of your family members. Do this activity in a scrap book.
- Do write information of each member. (for example: Name, age, occupation etc.)
- I appreciate if you write that your face resembles which member of your family. Write it below the family tree.
- **3.** Make MODEL OF A HOUSE according to your group:
- Group A Roll No. 1 to 8 Houseboat (Temporary house)
- Group B Roll No. 9 to 16 Tent house (Temporary house)
- Group C Roll No. 17 to 24 Igloo (Special house)
- Group D Roll No. 25 to 32 Stilt house (Special house)
- Group E Roll No. 33 to last Slanting roof house (Special house)

4. Fun activity

Colour the picture that shows the animals being treated kindly.

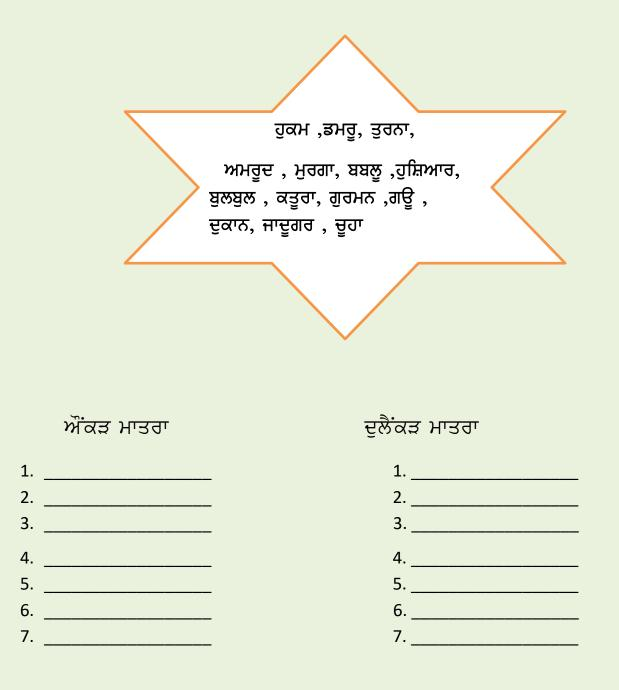
(Take a printout and do it.)



ਵਿਸ਼ਾ–ਪੰਜਾਬੀ

1 ਕੋਈ 10 ਸਬਜ਼ੀਆਂ ਦੇ ਚਿੱਤਰ (A4 Sheet) ਤੇ ਲਗਾ ਕੇ ਨਾਂ ਲਿਖੋ।

2. ਹੇਠਾਂ ਦਿੱਤੇ ਗਏ ਤਾਰੇ ਵਿੱਚੋਂ (ਔਂਕੜ) ਅਤੇ (ਦੁਲੈਂਕੜ) ਮਾਤਰਾ ਦੇ ਸ਼ਬਦਾਂ ਦੀ ਛਾਂਟੀ ਕਰਕੇ ਅਲੱਗ-ਅਲੱਗ ਲਿਖੋ।



3.ਕਿਤਾਬ ਵਿੱਚੋਂ ਕੋਈ ਪੰਜ ਪੰਨੇ ਸੁਲੇਖ ਲਿਖੋ। (Do it in 3 in 1 notebook)